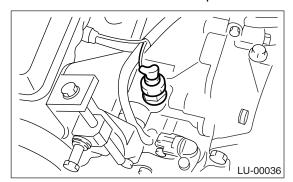
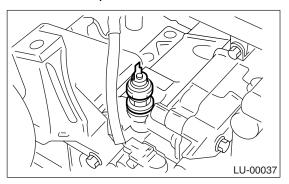
## 6. Oil Pressure Switch

## A: REMOVAL

- 1) Remove the generator from bracket. <Ref. to SC(H4SO)-15, REMOVAL, Generator.>
- 2) Disconnect the terminal from oil pressure switch.



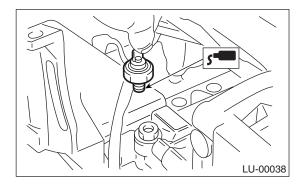
3) Remove the oil pressure switch.



## **B: INSTALLATION**

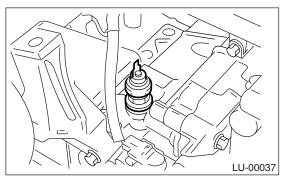
1) Apply liquid gasket to the oil pressure switch threads.

Liquid gasket: Parts No. 004403042 THREE BOND 1324 or equivalent

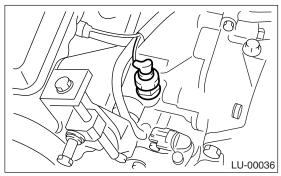


2) Install the oil pressure switch onto engine block.

Tightening torque: 25 N⋅m (2.5 kgf-m, 18.1 ft-lb)



3) Connect the terminal of oil pressure switch.



4) Install the generator on bracket. <Ref. to SC(H4SO)-15, INSTALLATION, Generator.>

## C: INSPECTION

Make sure oil does not leak or seep from where the oil pressure switch is installed.