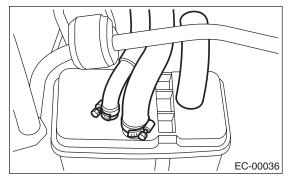
5. Canister

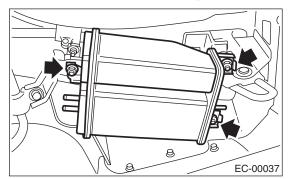
A: REMOVAL

1) Lift-up the vehicle.

2) Loosen the two clamps which hold two canister hoses, and disconnect the evaporation hose from canister.



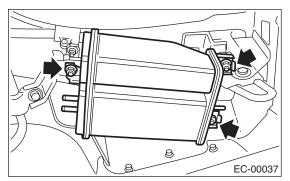
3) Remove the canister from body.



B: INSTALLATION

Install in the reverse order of removal.

Tightening torque: 23 N⋅m (2.3 kgf-m, 17 ft-lb)



C: INSPECTION

Make sure the canister and canister hoses are not cracked or loose.